

# HYDROCHEMICAL INVESTIGATION OF SOME VILLAGES IN SILWANI OF RAISEN DISTRICT (M.P.)

Dr. Ratna Roy (Pathak) Professor of Chemistry Govt. M.L.B. Girls PG Autonomous College Bhopal M.P. India E-mail : pathakratnaroy2001@gmail.com

### Abstract

Water is required everywhere, without which neither the life nor any development is possible and thankfully much of the earth is made up of it. Yet we face major problems where the life sustaining liquid is concerned. While there is technically enough water available for all 7 billion of us, one fifth of world population live in areas of physical water scarcity. An adequate supply of safe drinking water is one of the major prerequisites for a healthy life. Drinking water is derived from two basic sources, surface water such as rivers, reservoirs and ground water. Ground water makes up about 20% of the world's fresh water supply which is about 0.61% of the entire world's water. Ground water is naturally replenished by surface water from precipitation, streams and rivers when this recharge reaches the water table. It can be a long term reservoir of the natural water cycle. All water contains natural contaminants particularly inorganic contaminants that arise from the geological strata through which the water flows and to varying extent anthropogenic pollution. In general groundwater is less vulnerable to pollution than surface water.

As ground water flows through sediments, metals such as iron and manganese are dissolved and may later be found in high concentration in the water. Human activities, agriculture, ground water pumpage and disposal of waste all can affect ground water quality. To provide safe drinking water to human being monitoring of water quality & quantity in surface & ground water resources is a necessary activity from time to time. The water pollution poses a serious threat to human being as well as to aqueous life.

Keyword:- Sustaining, Prerequisites, replenished, precipitation, contaminants, anthropogenic.

### Introduction

In recent years the growth of industry technology, population and water use has increased the stress upon both our land and water resources. Municipal or Industrial waste, chemical fertilizer, herbicide and pesticide not properly contained have entered the soil, infilterated some acquifers and degraded the ground water quality.

Because water is an excellent solvent it can contain lots of dissolved chemicals. And since ground water moves through rocks & subsurface soils, it has a lot of opportunity to dissolve substances as it moves. For that reasons ground water will often have more dissolved substance than surface water will. Degradation of water quality erodes the availability of water for humans and ecosystems, increasing financial costs for human users, and decreasing species diversity and abundance of resident communities. These changes in environmental quality can be associated with changes in water quality parameters. Poor water quality can be the result of natural processes but is more often associated with human activities. The present investigation was carried out in the twenty © IJATER (ICRAST- 2017)

villages of Silvani block of Raisen district. Different ions, iron, manganese, chromium, fluoride, chloride, sulphate are analysed before and after monsoon. Last year Bhopal & adjoining districts was blessed with good monsoon improving the water table. It raised not only the ground water level but also improving its quality. Although these metal ions are useful to human being for metabolic activity but gradual increase in the concentration of these element beyond permissible limit poses harmful effect to life. To mitigate the problem adequate information about the quality of water should be taken. Then only water quality degradation can be measured. If sufficient data are available, water treatment facilities can be performed accordingly.

# Material & Methods

Groundwater samples were collected from twenty villages of Silwani in Raisen district. These water samples were collected in polythene bottles which had been thoroughly washed and filled with distilled water and then taken to the sampling site the bottles were emptied and rinsed several times with the water to be collected. The sample bottles were covered



immediately after collection. These water samples were analysed for Mn, Fe and Cr using atomic absorption spectroscopy as per the standard method given by APHA<sup>1</sup>. Fluoride, Chloride and Sulphate were also detected. All the reagent used were of A.R. Grade.

# Result

In the present investigation Table I shows analytical parameter for TDS Metal Ions, Manganese, Iron & Chromium before and after monsoon. Table II shows the analytical parameters for Hardness, Fluoride, Chloride & Sulphate before and after monsoon. The result indicate there is good impact of heavy rain fall and the quality of water is improved<sup>2,3</sup>. The corresponding graph shows the result. The concentration of Iron, Manganese & Chromium is high than permissible limit in about 50% villages. Although WHO has raised the permissible limit of Iron concentration in drinking water.

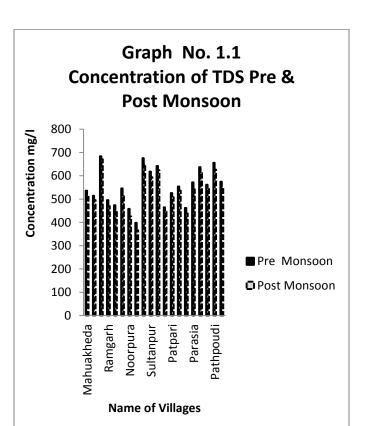
#### Table No. 1:Analytical data for Physicochemical Parameter in Ground water of Block Silwani, Raisen District

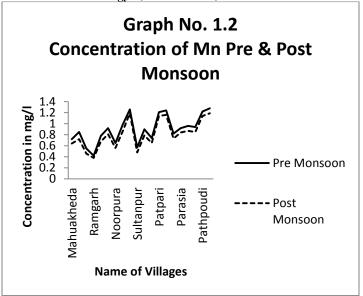
S	Na	T	DS	Μ	ln	Fe	Cr		
N 0	me of Vill age	Pre Mo nso on	Pos t Mo nso on	Pre Mo nso on	Pos t Mo nso on	Pre Monsoon	Post Mon soon	Pre Mon soon	Post Mon soon
1.	Ma hua khe da	7 8 4	73 6	0. 7 2	0. 64	0.85	0.6 8	0.0 65	0.0 59
2.	Jam anp ani	8 5 2	82 4	0. 8 5	0. 72	1.54	1.2 5	0.0 70	0.0 64
3.	Sim aria	6 9 6	63 0	0. 5 5	0. 46	1.46	1.1 7	0.0 55	0.0 48
4.	Ra mg arh	9 3 4	85 6	0. 4 2	0. 38	1.73	1.4 6	0.0 46	0.0 38
5.	Nar aya npu	8 4 4	81 6	0. 7 8	0. 68	1.75	1.5 7	0.0 62	0.0 58

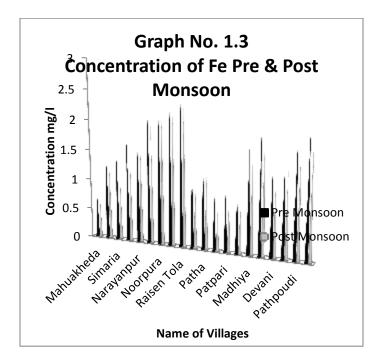
nt in	nt in Science & Technology" (ICRAST 2017)								
	r								
6.	Me hga wa n	7 9 6	72 8	0. 9 2	0. 81	2.24	1.9 8	0.0 72	0.0 67
7.	No orp ura	8 1 4	78 2	0. 6 5	0. 56	2.32	2.0 8	0.0 42	0.0 37
8.	Jait har ee	1 0 2 6	96 8	0. 9 8	0. 86	2.56	2.1 4	0.0 82	0.0 76
9.	Rai sen Tol a	1 1 2 4	10 42	1. 2 6	1. 19	2.56	2.2 8	0.0 54	0.0 47
10	Sult anp ur	8 7 6	73 4	0. 5 7	0. 48	1.36	1.0 7	0.0 44	0.0 38
11	Pat ha	7 7 8	71 6	0. 9 0	0. 79	1.45	1.2 6	0.0 38	0.0 32
12	Ma rhat i	8 4 2	80 6	0. 7 4	0. 65	0.94	0.6 6	0.0 64	0.0 59
13	Pat pari	6 8 5	62 8	1. 2 1	1. 14	1.05	0.8 6	0.0 52	0.0 48
14	Ma gra ndi	7 5 6	71 4	1. 2 4	1. 16	1.02	0.7 8	0.0 60	0.0 57
15	Ma dhi ya	7 6 8	72 6	0. 8 2	0. 73	1.72	1.5 5	0.0 45	0.0 39
16	Par asia	9 6 5	82 4	0. 9 2	0. 84	1.98	1.8 2	0.0 85	0.0 78



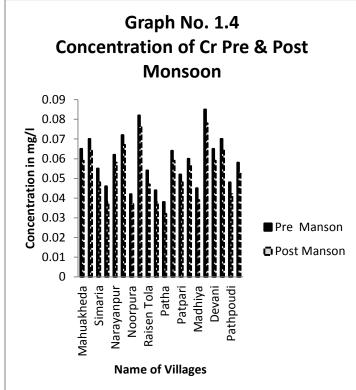
17	De van i	8 5 6	80 8	0. 9 6	0. 87	1.53	1.3 4	0.0 65	0.0 59
18	Sa mn apu r	9 3 6	89 2	0. 9 4	0. 85	1.62	1.4 6	0.0 70	0.0 65
19	Pat hpo udi	7 2 5	78 8	1. 2 2	1. 14	2.05	1.8 2	0.0 48	0.0 42
20	Pah eria	8 3 5	79 6	1. 2 8	1. 19	2.17	1.9 3	0.0 58	0.0 53









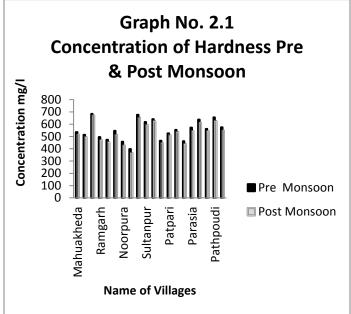


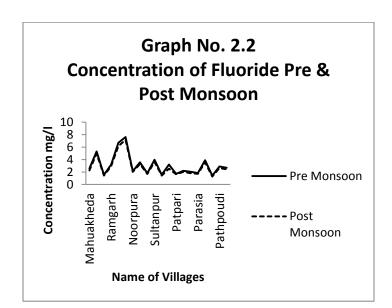
#### Table No. 2: Analytical data for Physicochemical Parameter in Ground water of Block Silwani, Raisen District

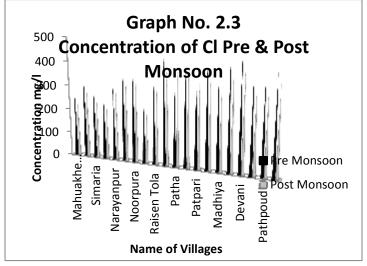
S	Nam	Hardness		F		Cl		SO <sub>4</sub>	
N 0	e of Villa ge	Pre Mon soon	Post Mon soon	Pre Mon soon	Post Mon soon	Pre Mon soon	Post Mon soon	Pre Mon soon	Post Mon soon
1.	Mahu akhed a	536	515	2.5 6	2.2 5	278	248	312	285
2.	Jama npani	514	496	5.3 0	4.9 5	362	328	264	240
3.	Simar ia	684	671	1.5 5	1.4 2	315	286	306	278
4.	Ramg arh	496	470	3.2 0	2.9 5	294	270	272	250
5.	Nara yanp ur	474	452	6.7 0	6.1 5	304	288	254	236

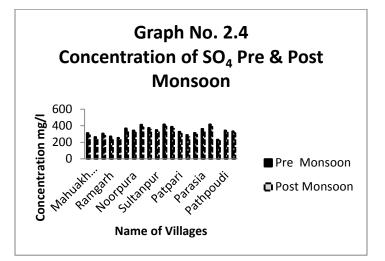
۰ı	• /	Science a	, item	01057	(		,			
	6.	Mehg awan	546	512	7.6 2	7.1 6	415	378	368	348
	7.	Noor pura	458	426	2.1 5	2.0 2	372	346	342	318
	8.	Jaitha ree	398	366	3.5 5	3.2 8	288	262	412	382
	9.	Raise n Tola	676	652	1.8 0	1.6 8	402	370	374	352
	10.	Sulta npur	618	594	3.9 6	3.6 2	435	404	348	322
	11.	Patha	642	624	1.5 6	1.4 2	316	388	416	392
	12.	Marh ati	465	446	3.1 9	2.5 2	438	408	388	364
	13.	Patpa ri	526	508	1.7 0	1.6 2	376	348	328	304
	14.	Magr andi	554	536	2.2 0	2.0 1	426	390	288	262
	15.	Madh iya	462	438	2.0 4	1.8 2	382	358	314	292
	16.	Paras ia	572	542	1.8 4	1.7 2	452	416	362	338
	17.	Deva ni	637	612	3.8 8	3.5 2	474	438	416	388
	18.	Samn apur	562	544	1.4 2	1.2 8	402	377	232	216
	19.	Pathp oudi	656	626	2.9 0	2.6 4	396	362	342	318
	20.	Paher ia	575	548	2.6 8	2.4 2	414	378	334	312











### Discussion

Manganese inform of mineral naturally occurs in rocks and soil and may also be present due to underground pollution sources. Manganese is seldom found alone in water. It is frequently found in iron-bearing waters but is more rare than iron. Chemically it can be considered a close relative of iron since it occurs in much the same forms as iron. Manganese can be consumed from our diet and in our drinking water. Bathing and showering in manganese containing water does not increase our exposure since manganese does not penetrate the skin and doesn't get into the air. High exposure to manganese has been associated with toxicity<sup>4,5</sup> to the nervous system, producing a syndrome that resembles Parkinsonism<sup>6</sup>. Manganese is unlikely to produce other types of toxicity such as cancer or reproductive damage. Mn in drinking water is



#### International Journal of Advanced Technology & Engineering Research (IJATER)

International Conference on "Recent Advancement in Science & Technology" (ICRAST 2017)

associated with neurological damage. Manganese is a known mutagen. The accumulation of Mn may cause hepatic encephalopathy<sup>7</sup>.

The presence of iron in ground water is a direct result of its natural existence in underground rock formations and precipitation, water that infiltrates through these formations. As the water moves through the rocks some of the iron dissolves and accumulates in aquifers which serve as a source for ground water. Since the earth's underground rock formations contain about 5% iron, it is common to find iron in many geographical areas around the globe. Iron in water is typically found in three major forms and is rarely found in concentrations greater than 10 milligrams per litre. 'Clear water iron' is a non-visible ferrous (Fe2+) form of dissolved iron<sup>8</sup> is found in water that is not exposed to oxygen, such as in wells and springs. 'Iron bacteria' - Dissolved iron contributes greatly to the growth of iron bacteria. These bacteria form dark-coloured slime layers on the inner walls of the system's pipes. In surface water, such as rivers and lakes, dissolved iron is hardly ever found, because it reacts with oxygen, forms insoluble compounds and sinks out of the water. However, in ground water such as wells and springs, iron is the most common dissolved chemical. Although not considered to cause health problems in humans, its presence in potable water is rather unpleasant due to the bad odours it spreads, its rusty taste and colour, its feel on skin and hair, and its tendency to stain clothing.

Iron is an essential nutrient for human<sup>9</sup>, with a recommended daily intake of 5 milligrams. Therefore, the official water and environment agencies in many countries have established a secondary limit for iron in drinking water, which is based on aesthetic concerns.

Chromium is essential to animals and human. Chromium in excess amounts can be toxic especially the hexavalent form. Chromium is used to metal alloys and pigments for paints, cement, paper, rubber, and other materials. In dissolved form chromium is present as either trivalent  $Cr(OH)_3$  or as hexavalent  $CrO_4^{2^-}$ . The amount of dissolved  $Cr^{3+}$  ions is relatively low, because these form stable complexes. Oxidation ranks from Cr(III) to Cr(VI). In natural waters trivalent chromium is most abundant. Many chromium compounds are relatively water insoluble. Chromium (III) compounds are water insoluble, because these are largely bound to floating particles in water. Chromium (III) oxide and chromium (III) hydroxide are the only water soluble compounds. The main chromium mineral is chromite. As was mentioned earlier, chromium compounds can be found in

waters only in trace amounts. Chromium (Cr) is an essential micronutrient for animals and plants. It is considered as a relative biological and pollution significance element. Chromium is an essential nutrient in man because it helps the body in the use of sugar, protein and fats but at low concentration. However, intake excess causes various health effects such as skin rashes, stomach upset, ulcer, respiratory problems, alteration of genetic materials, weakness of immune system, kidney and liver damage, and can even lead to death<sup>10</sup>.

Total hardness (TH) is caused primarily by the presence of cations such as calcium and magnesium and anions such as carbonate, bicarbonate, chloride and sulphate in water. Water hardness has no known adverse effects; however, some evidence indicates its role in heart diseases and hardness of 150-300 mg/l and above may cause kidney problems and kidney stone formation, as it causes unpleasant taste and reduce ability of soap to produce lather. Hard water is unsuitable for domestic use.

Chloride (Cl) is a widely distributed element in all types of rocks in one or the other form. Therefore, its concentration is high in groundwater. Mostly, the chlorides are found in the form of sodium chloride in the groundwater. Soil porosity and permeability also has a key role in building up the chloride concentration. Although, the chloride plays an important role in balancing level of electrolyte in blood plasma, but higher concentration can produce some physical disorders. In this study area few areas has higher concentration, which could be dangerous from health point of view.

The sulphate  $(SO_4^{2^\circ})$  ion is one of the important anion present in natural water produce catharsis, dehydration and gastrointestinal irritation effect upon human beings when it is present in excess of 150 mg/l. It is mainly derived from gypsum on oxidation of pyrites. The sulphide minerals add the soluble sulphate into the groundwater through oxidation process.

One of the main trace elements in groundwater is fluoride (F) which generally occurs as a natural constituent. Bedrock containing fluoride minerals is generally responsible for high concentration of this ion in groundwater. Fluoride normally accumulates in the bones, teeth and other calcified tissues of the human body. Excess of fluoride in water causes serious damage to the teeth and bones of the human body, which shows the symptoms of disintegration and decay<sup>11</sup>, diseases called dental fluorosis<sup>14</sup> and skeletal fluorosis.

The higher intake of fluoride may change the metabolic activities of soft tissues (brain<sup>13</sup>, liver, kidney, thyroid and



#### International Journal of Advanced Technology & Engineering Research (IJATER)

International Conference on "Recent Advancement in Science & Technology" (ICRAST 2017)

reproductive organs). The permissible limit of fluoride in drinking water is 1.5 mg/l. water containing more than 1.5 mg/l of fluoride cause mottled tooth enamel in children and are not suitable for drinking purpose. Excess fluoride may also lead to fluorosis that can result in skeletal damage<sup>15</sup>. Clinical report indicate that adequate calcium intake is directly associated with reduced a risk of dental fluorosis. Vitamin C also safeguards<sup>12</sup> against the risk.

# Conclusion

The result of this study shows that the monitored physico chemical parameter of the potable water is quite improved just after monsoon due to good rain fall. The concentration of manganese, iron & chromium in 50% villages are showing upward trend. Although these ions are essential for metabolism but its higher concentration than permissible limit (of both WHO<sup>17</sup> (2004) and BIS<sup>16</sup> (1993)) poses harmful effect to human health. It is recommended that potable water sources should be routinely monitored Economic use of water should be advised and rechargement should be done carefully and seriously. In many parts ground water is being withdrawn above the capacity of rain to recharge the acquifers, even with manual intervention. Then inspite of heavy rainfall, the quality of the water would be degraded.

## References

- [1]. A.P.H.A. Standard method for Examination of water, *American Public Health Association, Washington* D.C. part 2320, 2340, 4500 (**1998**).
- [2]. WHO. Guideline for drinking water quality, 2<sup>nd</sup> edition. Volume 1: Recommendations. Geneva : WHO, p49-50 (1993).
- [3]. WHO (World Health Organization). *International standards for drinking water, Geneva.* WHO (2007).
- [4]. Atlanta, G.A., US. Deptt. of Health & Human Services Toxicological Profile for Manganese (2012)
  6.
- [5]. Oak Ridge National Laboratory "Risk assessment information system toxicity summary for manganese" 04, 23, (2008).
- [6]. Crsosimo, M.G., Koller, W.C., The diagnosis of manganese induced parkinsonims Neurotoxicology 27(3) 340-346 (2007).
- [7]. Layrargues GP. Rose C. Spahr L, Zayed J. Normandin L. Butterworth RE. *Role of manganese in the pathogenesis of portal- systemic encephalopathy*. Metabol Brain Dis. 13(4): 311-318. (1998).

- [8]. International organization for, *Standardization water quality determination of Iron. Geneva;* (150 6322; 1988) (**1988**).
- [9]. Life Sciences. Research office Evaluation of health aspect of Iron & iron salts as food ingredients. Washington D.C. food and drug administration (PB 80-178676) (1980).
- [10]. Costa M., *Toxicity and Carcinogenicity of Cr*<sup>6+</sup> in *Animals Model and Humans*. (1997)
- [11]. Dinesh C., Fluoride and human health-cause for concern. Indian J. of Environ Prot. 19(2), 81-89, (1998).
- [12]. Prevention and Control of Fluorosis in India, *Rajiv Gandhi National drinking water mission, manual,* 66-75, (**1993**).
- [13]. Lu.Y., Sun Z.R., Wu L.N., Wang X., Lu. W., and Lru S. S.S., *Effect of high fluoride water on intelligence* of children 33(2) Lipp. 74-78 (2000).
- [14]. Siddiqui A.H. Dental Fluorosis in an Indian area with high natural fluoride : 51:21-24. (**1972**).
- [15]. Czarnowski, W., Krechniaki, J., Urbanska, B., Stolarska, K., Taraszewsks-Czunowska, M., Murasko-Klaudel. *The impact of water – borne fluoride on bone density*, 32:p. 91-95 (**1999**).
- [16]. Drinking water specification : IS: 10500, 1992 Reaffirmed (**1993**).
- [17]. WHO, *Guidelines for Drinking Water Quality*, Third Edition World Health Organization, Geneva (**2004**).